

Enjoy outdoor living in every occasion: this is the soul of Outdoor Kitchens by Samuele Mazza that complete and enhance his glamour furniture proposal.

Ease of use, optimal performance, extreme versatility. Different proposals that take care of all the prerogatives that characterize the collection. Unique shapes, precious details, unusual finishes, cutting-edge technology: these are the ingredients for a new kitchens range designed to pave the way for new trends on outdoor luxury furnish.

- BARBECUE only for outdoor use

Aurora A540i Built in grill

A540i-6EAP-EC





Superior design and engineering power the Aurora's unparalleled performance. The Aurora delivers cooking versatility, durability and longevity in a beautifully crafted machine.

KEY FEATURES:

- Diamond Sear Cooking Grids
- Analog Thermometer
- Hot Surface Ignition
- Comfort touch knobs
- Halogen Interior Lights
- Cast Stainless Steel Burner

- Gourmet Face
- SPECIFICATIONS:
- Cooking Surface: 76w x 46d cm
- Warming Rack: 76w x 20d cm
- Main burners: 18 KW
- Backburner: 5 KW
- Cut out Dimensions: 81w x 50d x31h cm

Aurora A660i Built in grill

A660i-6EAP-EC





Superior design and engineering power the Aurora's unparalleled performance. The Aurora delivers cooking versatility, durability and longevity in a beautifully crafted machine.

KEY FEATURES:

- Diamond Sear Cooking Grids
- Analog Thermometer
- Hot Surface Ignition
- Comfort touch knobs
- Halogen Interior Lights
- Cast Stainless Steel Burner

- Gourmet Face
- Available with Magic View Window
- SPECIFICATIONS:
- Cooking Surface: 76w x 56d cm
- Warming Rack: 76w x 20d cm
- Main burners: 22KW
- Backburner: 5 KW
- Cut out Dimensions: 81w x 60d x31h cm

2



Aurora A790i Built in grill

A790i-6EAN*-W (Optional Magic View Window shown)





Superior design and engineering power the Aurora's unparalleled performance. The Aurora delivers cooking versatility, durability and longevity in a beautifully crafted machine.

KEY FEATURES:

- Diamond Sear Cooking Grids
- Analog Thermometer
- Hot Surface Ignition
- Comfort touch knobs
- Halogen Interior Lights
- Cast Stainless Steel Burner

- Gourmet Face
- Available without Magic View Window
- SPECIFICATIONS:
- Cooking Surface: 91w x 56d cmWarming Rack: 91w x 20d cm
- Main burners: 26 KW
- Backburner: 6 KW
- Cut out Dimensions: 96w x 60d x31h cm

Regal I Drop-In Grill 34-S2S1N*-A (with Backburner Rotisserie shown)







Uniquely and architecturally designed, this exclusive Drop In style grill will make your outdoor kitchen look and fee like a unique wonder. They are exclusively designed, space conscious unit for a unique look.

KEY FEATURES:

- Cast Stainless Steel Burners
- Features the new Diamond Sear trapezoid cooking grids
- Available without rotisserie backburner (Model # 34-S1S1N-A)

SPECIFICATIONS:

- Cooking Surface:76w x 46d cm
- Warming Rack: 76w x 20d cm
- Main burners: 19 KW
- Backburner: 6.4 KW
- Cut out Dimensions: 105w x 52d x46h cm



FOBQ 1000 G X



















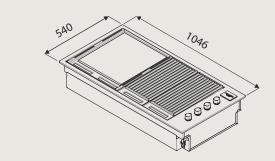
- In AISI 316 stainless steel 316 (suitable for salty environments)
- Side controls
- Steel knobs
- 4 gas burners, can be used both with NG and LPG, total power 14 kW
 2 stainless steel grills
 1 Stainless steel surface (teppan yaki cooking)
 Removable drip trays for fat, oil and cooking residue

- Temperature sensor (only on cover FOBQ HL 1000 X)
- Electronic battery ignition

- Accessories upon request:

 FOBQ LL 1000 X slim cover with feet

 FOBQ HL 1000 X high cover for closed cooking



1002,5 1025

COVERS

FOBQ HL 1000 X



FOBQ LL 1000 X



BQ GRT X Stainless steel grill (consisting of 2 parts + gas deflector)



HIGH LID

For oven-style cooking Thermometer







SLIM LID

In AISI 316 stainless steel with foot supports



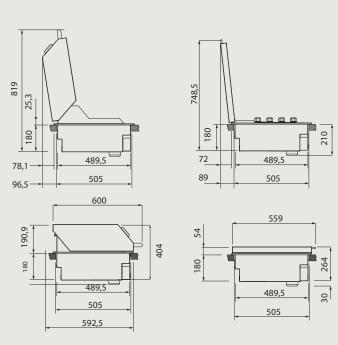





BQ TY X Stainless steel

teppan yaki





FOBQ 1000 G X







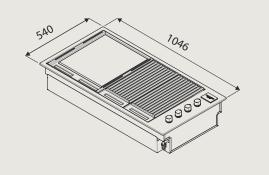






- In matt black enamelled steel
- ◆ Side controls
- ◆ Steel knobs
- 4 gas burners, can be used both with NG and LPG, total power 14 kW
- 2 cast iron grills
- ◆ 1 cast iron surface (teppan yaki cooking)
- Removable drip trays for fat, oil and cooking residue
- ◆ Temperature sensor (only on cover FOBQ HL 1000 MBK)
- Electronic battery ignition Accessories upon request:
- FOBQ LL 1000 MBK slim cover with feet
- FOBQ HL 1000 MBK high cover for closed cooking

1002,5 1025 493,4



B70400WH - UL

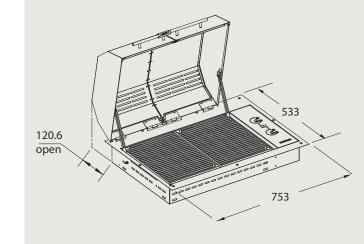






2 BURNER 753mm x 533mm (2) 1500 Watt Elements

- Split faceted double lined lid
- Lids can lock together or open separately
- Rectangular flange
- Removable Lid helps maintain heat and keeps food juicy
- Non-stick grate is dishwasher safe
- Precision control cooks food to the perfect temperature
- Concealed heating element eliminates flare-ups
- The hidden drip tray traps drippings and adds flavor to food



COVERS

FOBQ HL 1000 MBK



FOBQ LL 1000 MBK



BQ GRT CAST

Cast iron grill (consisting of 2 parts + gas deflector)



HIGH LID

For oven-style cooking Thermometer



SLIM LID

In steel with foot supports



BQ TY CAST

Cast iron teppan yaki



B70430



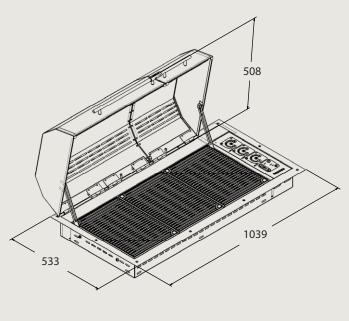






3 BURNER 1039mm x 533mm (3) 1500 Watt Elements

- Split faceted double lined lid
- Lids can lock together or open separately
- Single piece lid available
- Rectangular flange
- Removable Lid helps maintain heat and keeps food juicy
- Non-stick grate is dishwasher safe
- Precision control cooks food to the perfect temperature
- Concealed heating element eliminates flare-ups
- The hidden drip tray traps drippings and adds flavor to food





BARBECUE WOOD CHARCOAL





Technical data

DIMENSIONS/WEIGHT: CM: 90 W X 50 D X 21 H

- Stainless steel structure Ash drawer made of stainless steel
- Removable stainless steel charcoal grill
 Barbecue cover made of stainless steel

DIMENSIONS OF COOKING AREA:

CM: 80 X 40


DIMENSIONS/WEIGHT:

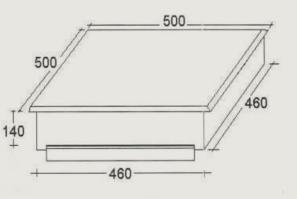
CM: 50 W X 50 D X 21 H

- Stainless steel structureAsh drawer made of stainless steel
- Removable stainless steel charcoal grill
 Barbecue cover made of stainless steel

DIMENSIONS OF COOKING AREA:

CM: 40 X 40







- GRILL and TEPPAN YAKI

CPH 401 BQ TC X



ELECTRIC BARBECUE GRILL

Stainless steel finish

PERFORMANCE

Barbecue with lava stone inside Grilling with water inside

FEATURES

Touch controls

12-Level electronic programming Cooking timer up to 99 min.

Electric barbecue range









Operation indicator

Removable, stainless steel tub

Optional flush or semi flush top installation

SAFETY

Safety switch

(to prevent accidental use)

STANDARD ACCESSORIES

Black tempered glass cover

Power cord with plug

CPH 402 ID TY TC X



TEPPAN YAKI INDUCTION HOBS

Stainless steel finish

PERFORMANCE

2 independent cooking areas End-of-cooking timer for each area

End-of-cooking alarm **FEATURES**

Touch controls

Digital power level indicator 10 mm thick stainless steel plate



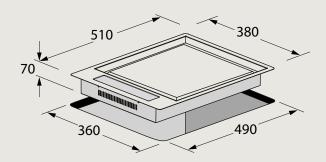








Food residues collection channel surrounding the plate Optional flush and semi-flush top installation SAFETY Safety switch (to prevent accidental use) Residual heat indicator (H) STANDARD ACCESSORIES Power cord and plug



- COOKER HOBS

SINGLE SIDE BURNER COUNTER TOP





Model Number: 3280 Drops into the top of island. Features include 15,000 BTU's sealed burner, precise flame control valve and stainless steel cover.

SPECIFICATIONS:

- Burners: 15,000 BTU's
- Cutout dimensions: 22,5w x 37d cm



CPH 401 GDWK TC X



GAS HOB

PERFORMANCE

4.0 kW Wok burner DUAL regulation (separate controls) Special long cooking at a low temperature (up to 4 h) Automatic burner cut-off timer

Automatic re-ignition **FEATURES**

Touch controls

Touch control









Cast iron grid

SAFETY

Gas detection and stop gas system Switch to prevent accidental use Residual heat indicator (H) STANDARD ACCESSORIES

Cast iron adaptor for Woks Cast iron reducer for small pans

Power cord with plug

CPH 604 G TC X



GAS HOB Stainless steel finish PERFORMANCE

4 Burners

Special long cooking / low temperature function Automatic burner off timer

Automatic relighting

FEATURES

Touch controls

Cast iron trivets

Optional flush or semi-flush worktop installation

Touch control

















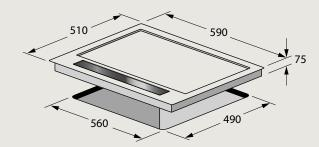


SAFETY

Gas Protekt double step. Residual heat indicator (H)

STANDARD ACCESSORIES

Cast iron adaptor for Woks Cast iron reducer for pans with small bases Power cord with plug



CPH 402 G TC X



GAS HOB PERFORMANCE

2 Burners Special long cooking at a low temperature (up to 4 h) Automatic burner cut-off timer Automatic relighting

FEATURES

Touch controls Cast iron grid

Touch control













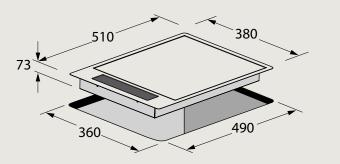


SAFETY

Gas detection and stop gas system Switch to prevent accidental use Residual heat indicator (H)

STANDARD ACCESSORIES

Cast iron reducer for small pans Power cord with plug



CPH 401 GDWK X



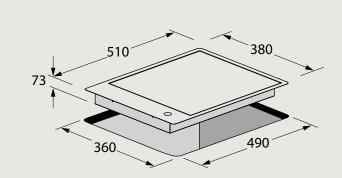
GAS HOB

Stainless steel finish **PERFORMANCE** 4.0kW Wok burner **DUAL Regulation FEATURES** Knobs in Professional stainless steel.

Cast iron grid Optional flush or semi-flush top installation

SAFETY

Gas detection and stop gas system STANDARD ACCESSORIES Cast iron adaptor for Woks Cast iron reducer for small pans Power cord with plug



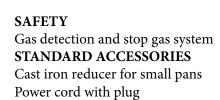
CPH 402 G X

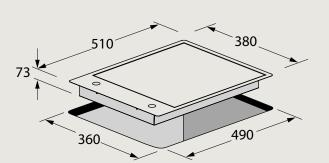


GAS HOB Stainless steel finish PERFORMANCE 2 gas burners **FEATURES** Knobs in Professional stainless steel. Cast iron grid Optional flush or semi-flush top installation









CPH 402 ID TC X



INDUCTION HOB Glass ceramic surface with stainless steel frame

PERFORMANCE

2 independent cooking areas End-of-cooking timer for every hotplate End-of-cooking alarm **FEATURES**

Touch controls

Touch control



SAFETY

Safety switch












CPH 604 G X




GAS HOB Stainless steel finish PERFORMANCE 4 gas burners **FEATURES** Electronic ignition Steel knobs Cast iron trivets Optional flush or semi-flush top installation



SAFETY Gas detection and stop gas system STANDARD ACCESSORIES Cast iron reducer for pans with small bases Power cord with plug

CH 604 ID TS BK



INDUCTION HOB Glass ceramic surface PERFORMANCE 4 cooking areas LPC limiting power consumption (removable on request) Automatic heating End-of-cooking timer Pause function **FEATURES** Centralised slider touch controls

Optional flush-top installation

Also available in white finish

Digital power level indicator

(to prevent accidental use)

Residual heat indicator (H)

Scraper to clean surfaces Power cord and plug

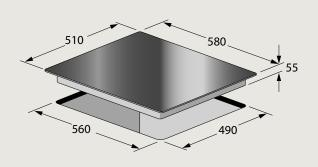
STANDARD ACCESSORIES

Optional flush and semi-flush top installation





SAFETY Saucepan detection sensor Safety switch (for preventing accidental use) Residual heat indicator (H) Automatic power off with temperature sensor STANDARD ACCESSORIES Scraper to clean surfaces



CPH 401 ID X



INDUCTION HOB

Glass ceramic finish with stainless steel frame

PERFORMANCE

1 large cooking area End-of-cooking timer Booster for rapid heating Automatic heating End-of-cooking alarm

FEATURES

Knobs in Professional stainless steel.









Optional flush and semi-flush top installation

Safety lock (to prevent accidental use)

Residual heat indicator (H)

STANDARD ACCESSORIES

Digital power level indicator

Scraper to clean surfaces

Power cable

SAFETY

B41573 - UL



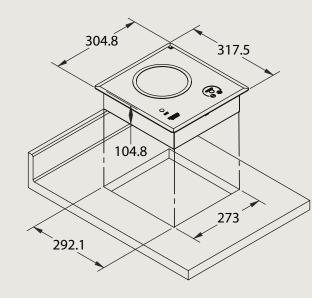
INDUCTION HOB Waterproof cooktop **Subtly textured surface** (1) 165mm burner @ 1200 watts

Glass ceramic Touch Control









CPH 402 ID X



INDUCTION HOB

Glass ceramic finish with stainless steel frame PERFORMANCE

2 indipendent cooking areas End-of-cooking timer Booster for rapid heating Automatic heating

End-of-cooking alarm

FEATURES

Knobs in Professional stainless steel.















Digital power level indicator Optional flush and semi-flush top installation **SAFETY**

Safety lock

(to prevent accidental use) Residual heat indicator (H)

STANDARD ACCESSORIES

Scraper to clean surfaces Power cable

CHM 904 ID TS BK



INDUCTION HOB

Glass ceramic finish with stainless steel frame

PERFORMANCE

4 hotplates

LPC limiting power consumption (removable on request) Automatic heating

End-of-cooking timer

Pause function **FEATURES**

Centralised slider touch controls















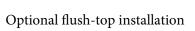










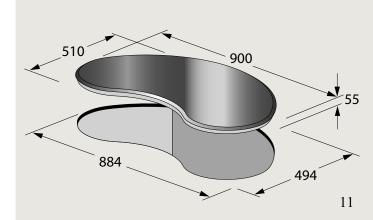


Optional flush and semi-flush top installation **SAFETY**

Saucepan detection sensor Safety switch (to prevent accidental use)

Residual heat indicator (H) Automatic power off with temperature sensor STANDARD ACCESSORIES

Scraper to clean surfaces



- FRYER

CPH 401 FR TC X



ELECTRIC FRYER, SERIES 40

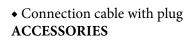
- Plano style (built-in flush or semi flush top)
 Removable stainless steel tub
 Steel basket for frying, with tippable handle
 Vitroceramic control insert
- Front sensor controls
- Continuous temperature regulation from 40 °C to 200 °C
 Probe for maintaining the oil temperature constant
 Protection against overheating of the oil
 Sensor for locking functions and ignition



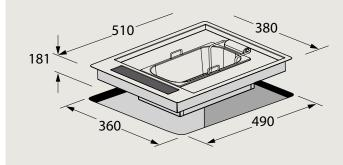








• Black tempered glass cover black with grip





- OVEN

FCMO 4511 TM X





COMBINED MICROWAVE OVEN

CREACTIVE operating system Finish: Touch proof stainless steel

PERFORMANCE

10 combined functions

Automatic cooking

Pre-selected and

customizable recipes (weight, temperature, cooking time)

Microwave mode (6 levels) Combined

Microwave and fan assisted mode

Combined cooking mode

Microwave and grill mode Defrosting by time and weight

FEATURES

Control panel with touch controls

Stainless steel interior

Internal lighting Internal capacity 34 litres

SAFETY

Safety door

Door with safety lock

Door contact switch

Control panel safety function

Tangential cooling ventilation

STANDARD ACCESSORIES

1 round grill rack 1 stainless steel tray

with grill support 1 glass turntable Power cord with plug COMPATIBLE WITH:

Warming drawer CWD 15 X

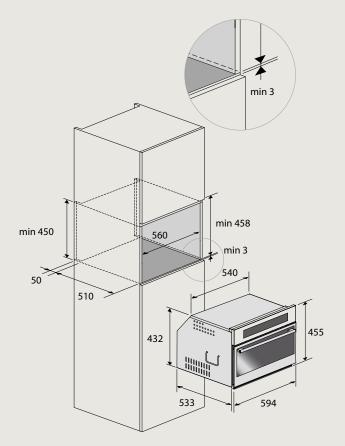
OPTIONAL ACCESSORIES FOR 4511 TM X

PERFORATED POT WITH LID



GASTRO BOX SET OF 6





FCSO 4511 TM X





























COMBINED STEAM OVEN

CREACTIVE operating system Energy Class A++ Finish: Touch proof stainless steel PERFORMANCE 12 functions

Automatic cooking with pre-selected and customizable recipes (weight, temperature, cooking time) Steam system Combined cooking functions Steam recovery cycle CLEAN, assisted cleaning cycle for oven interior and steam circuit

FEATURES

Control panel with touch controls Magnetic water filter Stainless steel interiorl Internal lighting Internal capacity 34 litres

SAFETY

Safety door Door contact switch Control panel safety function Tangential cooling ventilation STANDARD ACCESSORIES Meat probe

1 micro-perforated pan with stainless steel cover 1 stainless steel tray

1 flat rack

Water tank

Power cord with plug

OPTIONAL ACCESSORIES

6 Gastronorm containers with cover in stainless steel, with steel rack. COMPATIBLE WITH: Warming drawer CWD 15 X

min 458 min 450

FCO 4512 TM X





ELECTRONIC MULTIFUNCTION OVEN

CREACTIVE operating system Energy Class A+ Finish in fingerprint resistant stainless steel

PERFORMANCE

14 cooking modes Pre-selected and customizable recipes (weight, temperature, cooking time) CLEAN, assisted oven cleaning cycle BOOST, rapid pre-heating

FEATURES

Control panel with touch controls

Stainless steel interior Internal lighting Internal capacity 34 litres **SAFETY**

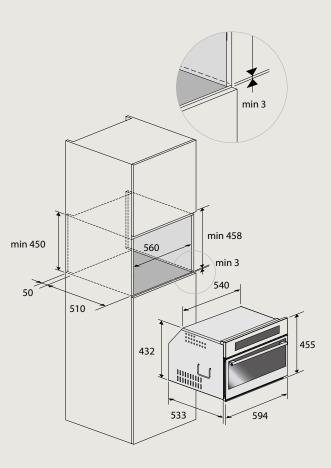
Safety door

Control panel safety function Tangential cooling ventilation

STANDARD ACCESSORIES

Removable Pizza Stone Stainless steel tray with rack Flat rack Power cord with plug COMPATIBLE WITH:

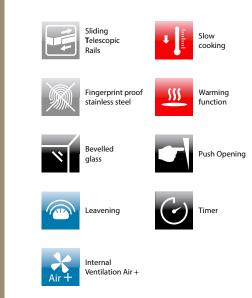
Warming drawer CWD 15 X



– WARMING DRAWER

CWD 15 X





WARMING DRAWER

Front panel, height 15 cm Push to open system Fully removable

PERFORMANCE

Pre-heat dishes
Pre-heat coffee cups
Keep warm ready food
Defrosting
Leavening dough
Slow cooking at 70°C

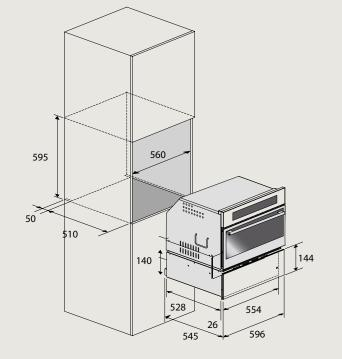
FEATURES

Internal shelf surface
in black tempered glass
Internal lighting
Fan assisted
Adjustable thermostat from 40°C to 70°C
Automatic cut-off timer

Operation indicator
Safety front
STANDARD ACCESSORIES
Telescopic rails
for sliding open
Power cord with plug
COMPATIBLE WITH:
FCSO 4511 TM X

FCMO 4511 TM X

FCO 4512 TM X



- WINE CELLAR

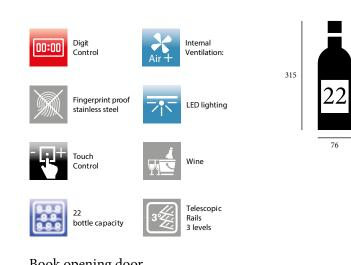
FWC 4522 TC X



CELLAR FOR KEEPING WINE

Instrument panel with sensor controls Digital display for temperature reading CHARACTERISTICS

Dark interior compartment LED lighting Shelves with wood slats Partial-extension guides Installable in column



Book opening door
Alignable with other models of the Compact series

FEATURES

Temperature regulation from 5 °C to 22 °C Storage capacity: 24 76- diam.bottles. 76 mm

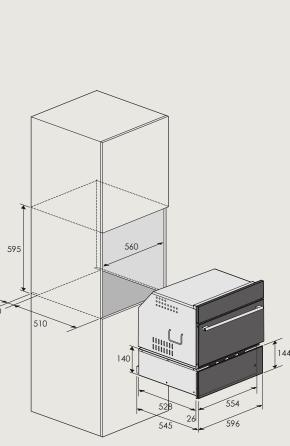
COMBINABLE WITH:

Food warmer drawer 15 cm

ADC 150 INTERNAL CONTAINER



Equipped with wine accessories and utensils



min 450

CD 15 DRAWER



OBJECT-HOLDER DRAWER

Opening with push/pull system
Totally removable Non-slip internal shelf surface, removable

COMBINABLE WITH:

FWC 4522 TC X

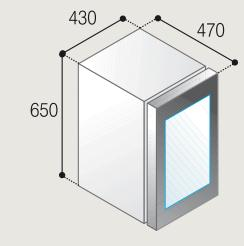


WINE CELLAR DCW 62



TOTAL VOLUME **NET WEIGHT** 21 Kg POWER SUPPLY 12/24 Vdc 100/240 Vac 50-60Hz CONSUMPTION 0,40 kWh/24h





WINE CELLAR DCW 95

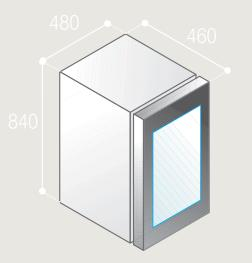


TOTAL VOLUME 95 lt NET WEIGHT 26 Kg POWER SUPPLY 12/24 Vdc 100/240 Vac 50-60Hz CONSUMPTION 0,60 kWh/24h









ONLY FOR CABINET

DCW 62 WINE CELLAR C85iX FRIDGE

- FRIDGE and ICE MAKER

C85iX - FRIDGE



TOTAL VOLUME

FREEZER COMPARTMENT

12,8 lt

NET WEIGHT

POWER SUPPLY AND NOMINAL CONSUMPTION

12/24 Vdc

45 W

ONLY FOR CABINET

C90iX - FRIDGE



TOTAL VOLUME

FREEZER COMPARTMENT

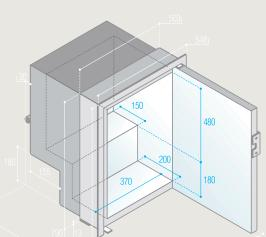
9,8 lt

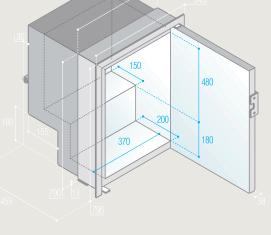
NET WEIGHT

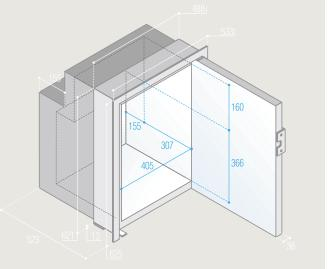
POWER SUPPLY AND NOMINAL CONSUMPTION

12/24 Vdc

45 W







HIM HYDRO XTP - ICE MAKER





NET WEIGHT

POWER SUPPLY AND NOMINAL CONSUMPTION

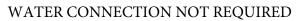
230 Vac 50 Hz

140 W

12 Vdc

64 W

IM CLASSIC REFILL P - ICE MAKER WATER CONNECTION NOT REQUIRED

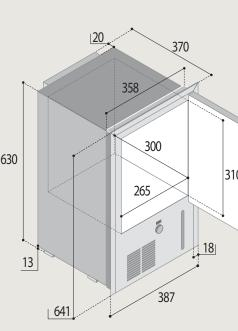


WATER CONNECTION REQUIRED









NET WEIGHT 26 Kg

POWER SUPPLY AND NOMINAL CONSUMPTION

230 Vac 50 Hz

140 W

12 Vdc 64 W

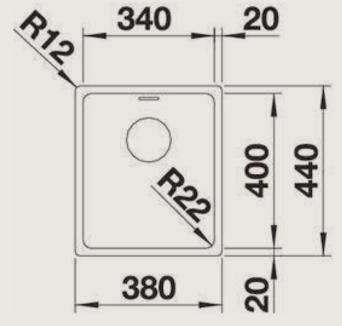
- SINKS

STAINLESS STEEL SINK ANDANO 340-IF



DETAILS

Cabinet Width: 40 cm Bowl depth: 190 mm

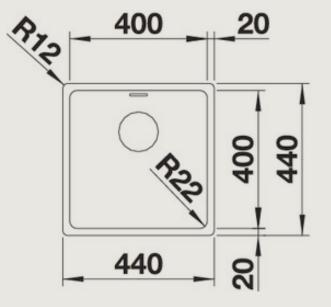


STAINLESS STEEL SINK ANDANO 400-IF



DETAILS

Cabinet Width: 45 cm Bowl depth: 190 mm



STAINLESS STEEL SINK ANDANO 450-IF



DETAILS

Cabinet Width: 50 cm Bowl depth: 190 mm

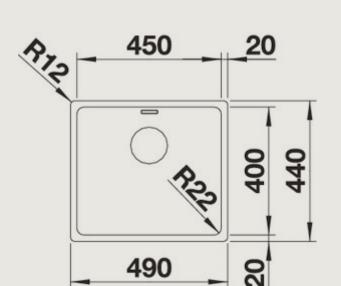
STAINLESS STEEL SINK ANDANO 500-IF



DETAILS

Cabinet Width: 60 cm Bowl depth: 190 mm

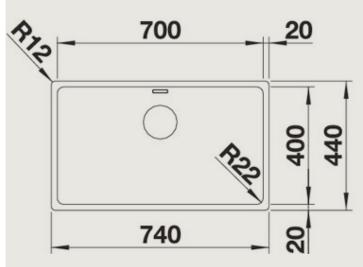
STAINLESS STEEL SINK ANDANO 700-IF

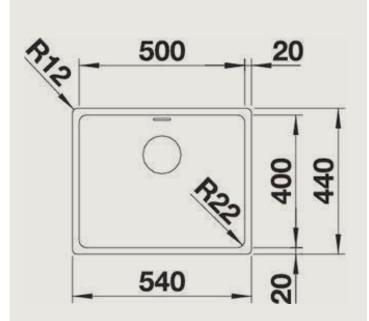




DETAILS

Cabinet Width: 80 cm Bowl depth: 190 mm

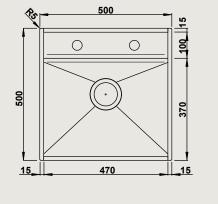


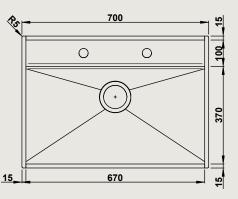


STAINLESS STEEL SINK SM 500 / 700









DETAILS

Cabinet Width: 50 cm Bowl depth: 222 mm

DETAILS

Cabinet Width: 70 cm Bowl depth: 222 mm

STAINLESS STEEL SINK ATTIKA 60/A



DETAILS

Cabinet Width: 60 cm Bowl depth: 175 mm

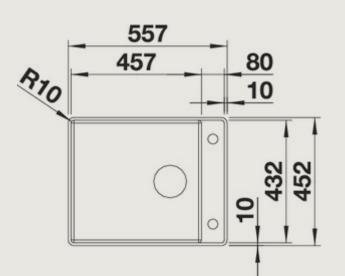
STAINLESS STEEL SINK ATTIKA XL 60



DETAILS

Cabinet Width: 60 cm Bowl depth: 210 mm

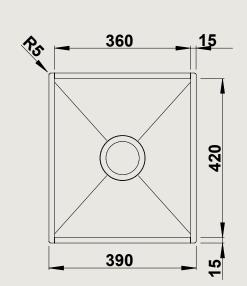
ICE BUCKET

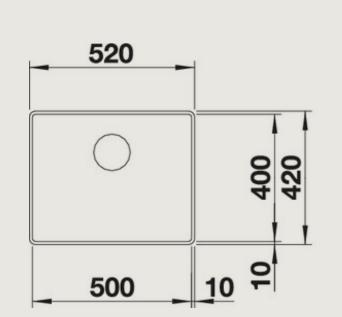




DETAILS

Cabinet Width: 60 cm Bowl depth: 190 mm







– MIXER TAP

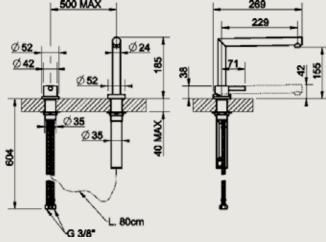
RETRACTABLE MIXER TAP MT 0



SINGLE LEVER TELESCOPIC MIXER

EAN13: 8017709108311 Chrome finish Single remote lever control Single level valve installed separately (no more than 50cm away from the spout)

Spout swivels 360° with aerator Braided stainless steel connection hoses Minimum water pressure 0.5 bar Possibility of installation underneath the window

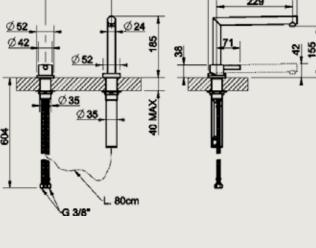


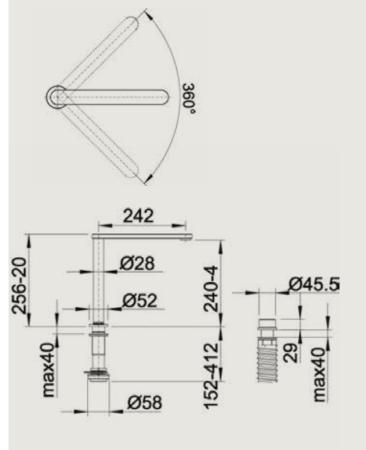
RETRACTABLE MIXER TAP ELOSCOPE



DETAILS

- Spout can be retracted and swivelled by 360°
- ◆ 2 x 35 mm Ø tap holes required for tap and operating lever
 ◆ With ceramic disk cartridge
- Flexible connector pipes, 750 mm long and 3/8" nut for particularly easy installation
- Patented jet regulator for markedly reduced scaling
 Stabilisation plate to increase the stability of the tap when fitted in stainless steel sinks
- ◆ LGA approved
- Planned for DVGW certificate

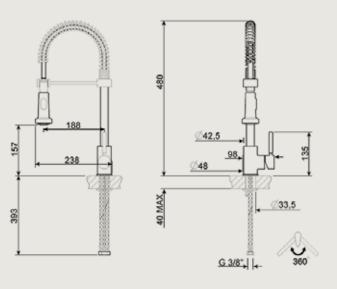




MID 9 CR



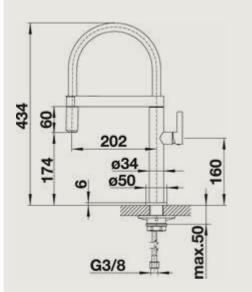
SINGLE LEVER MIXER WITH PULL OUT SPRAY EAN13: 8017709216948 Chrome finish Single lever mixer Double jet spray Flexible pull out spray nozzle with clip in option Aerator Spout swivels 360° Ceramic disc Smeg

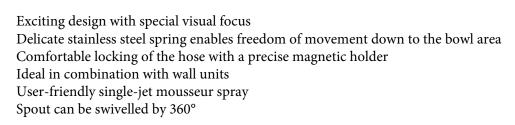


CULINA S-MINI



Available in Chrome or Inox effect

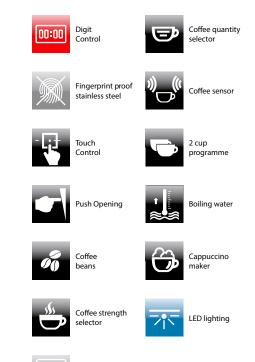






FCM 4509 TC X





- COFFEE MACHINE

FULLY AUTOMATIC MACHINE FOR COFFEE, MILK, HOT **DRINKS, STEAM**

Finish in fingerprint resistant stainless steel

PERFORMANCE

Espresso / 2 x Espresso.

Coffee / 2 x Coffee.

White Coffee.

Latte macchiato.

Cappuccino.

Milk froth.

Warm milk.

Hot water.

Water heating Time 3 minutes

Automatic cleaning cycle

Stand-by (energy saving)

FEATURES

Touch control panel

Coffee bean grinder

Coffee bean container (400 g)

2.5 L water tank

Ground coffee container

Height adjustable dispenser

Steam spout

Drip tray

Telescopic rails

SAFETY

Water hardness setting

Coffee and water refill indicators

Ground coffee container to empty indicator

Cleaning indicator

Lime scale filter indicator

STANDARD ACCESSORIES

Telescopic rails Lime scale filter

Power cord with plug

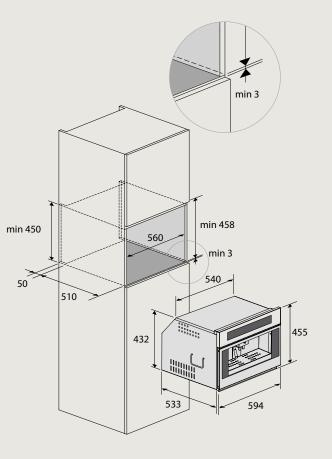
ACCESSORIES ON REQUEST

Coffee accessories wooden

container (CM DC 150)

COMPATIBLE WITH:

Fitted drawer CD15 cm Other COMPACT 45 models



- ACCESSORIES


CUT AND CLEAN COMBO



SPECIFICATIONS:

Installed in a grill island counter top, this cleverly designed accessory lets you slice and dice on a bamboo cutting board, then sweep debris right into trash receptacle or basic trash can via a deep stainless steel trash chute.

Bamboo cutting board
Trash chute
Trash can cover plate
304 Stainless steel construction
Unit Dimensions – 41 x 38 cm





Is a trademark licensed to



DFN srl - Italy via D. Albertario 50 – 61032 – Fano (PU) T. 00 39 0721 1835821

e-mail: info@dfnsrl.com