Musi-Tables

of sms

2021



The new Maxi-Tables collection is characterised by essential shapes and functionality, and enhances our offer with a great range of table bases for wide tops. Maxi tables are perfect for the contract world, as well as for office and the home sector. This collection includes 11 different square and round models, which can support oversize tops. You can completely customize your table, choosing between a wide range of finishes and materials, to perfectly fit all your needs.









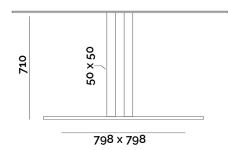
Slim Line

Base Slim 800 with square ballast and columns, has been designed to satisfy costumers' need to support wide tops. Its 4 central columns and the reinforced iron plate, give essentiality and style to this base. Model 800XL, with four aluminium "Star" crosses, allow to support oversize tops. Slim 800 and 800XL are available in standard height, as well lounge and bar sizes on request.

800



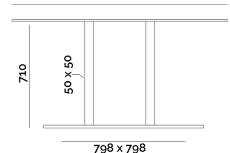
TOP 1400 x 1400 / 1600 x 1600




800XL



TOP 1600 x 1600 / 1800 x 1800




Standard finishes




01. Satin Inox, 03. Orange Peel Effect Black

Special finishes



05. Wrinkle White, 06. Wrinkle Cappuccino, 07. Wrinkle Grey, 08. Orange Peel Aluminum

Industrial paintings



09. Corten, 10. Rust, 11. Graphite Grey, 12. Coal Black, 13. Gunmetal, 14. Burnished Steel

Note





Petra Line

Petra, new PF STILE's creation, with a strong and bold design, is a timeless base that can perfectly fit every space of the contract world. The double version is available in standard height, as well lounge and bar sizes on request.

PETRA DOUBLE



TOP 2000 x 1000 / 2200 x 1000

Standard finishes



3


03. Orange Peel Effect Black

Special finishes



05. Wrinkle White, 06. Wrinkle Cappuccino, 07. Wrinkle Grey, 08. Orange Peel Aluminum

Industrial paintings



09. Corten, 10. Rust, 11. Graphite Grey, 12. Coal Black, 13. Gunmetal, 14. Burnished Steel

Note







Zero Line

Zero Line is entirely made of steel, and has been designed to satisfy various needs. Base 048F and 060F Double have both the square ballast and the double crossbeam, model 081 has a round base instead, and it is characterized by its 3 central columns, also round. They are available in standard height, as well lounge and bar sizes on request.

048F DOUBLE TOP 2000 x 900 / 2200 x 900 80 x 80 480 x 480 1570 x 480 **060F DOUBLE** TOP 2400 x 1000 / 2600 x 1000 80 x 80 600 x 600 1730 x 600 081F TOP ø 2000


Standard finishes



3


03. Orange Peel Effect Black

Special finishes



05. Wrinkle White, 06. Wrinkle Cappuccino, 07. Wrinkle Grey, 08. Orange Peel Aluminum

Industrial paintings



09. Corten, 10. Rust, 11. Graphite Grey, 12. Coal Black, 13. Gunmetal, 14. Burnished Steel

Note

ø 800





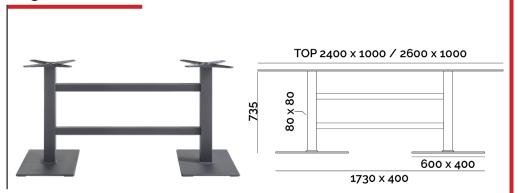
Q Ghisa Line

Q line in cast iron, with its strong and squared shapes, is easily recognisable as a PF Stile's creation, by the square step between the ballast and the column. 110BQ and 105QS double, which belong to this line, are perfect for oversize tops. With the double crossbeam, these bases are extremely stable and aesthetically intriguing, and have been designed to satisfy the new needs of the contract world. 110BQ and 105QS double are available in standard height, as well lounge and bar sizes on request.

110BQ DOUBLE



105QS DOUBLE




Standard finishes



3


03. Orange Peel Effect Black

Special finishes



05. Wrinkle White, 06. Wrinkle Cappuccino, 07. Wrinkle Grey, 08. Orange Peel Aluminum

Industrial paintings



09. Corten, 10. Rust, 11. Graphite Grey, 12. Coal Black, 13. Gunmetal, 14. Burnished Steel

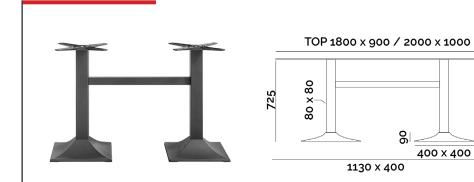
Note



Vulcano Line

Vulcano line is PF Stile's main flagship, original and sophisticated, perfect for every environment. Base 2003 Double, composed of cast iron ballast and steel columns, is available in standard height, as well lounge and bar sizes on request.

2003 DOUBLE



Standard finishes



3

03. Orange Peel Effect Black

Special finishes



05. Wrinkle White, 06. Wrinkle Cappuccino, 07. Wrinkle Grey, 08. Orange Peel Aluminum

Industrial paintings



09. Corten, 10. Rust, 11. Graphite Grey, 12. Coal Black, 13. Gunmetal, 14. Burnished Steel

Note

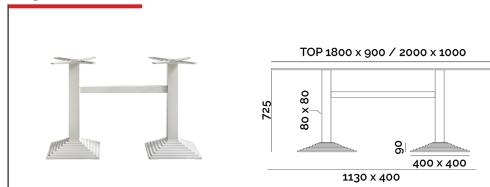




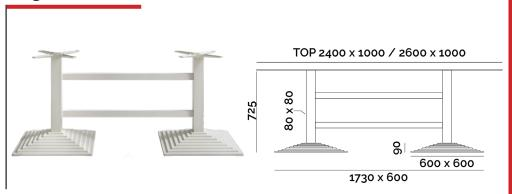
Giza Line

103 and 603 double are the new arrivals in the GIZA line, characterised by the stair-like ballasts and the square columns. The double crossbeam gives an incredible stability and a unique touch to these bases. They are available in standard height, as well lounge and bar sizes on request.

103 DOUBLE



603 DOUBLE




Standard finishes



3


03. Orange Peel Effect Black

Special finishes



05. Wrinkle White, 06. Wrinkle Cappuccino, 07. Wrinkle Grey, 08. Orange Peel Aluminum

Industrial paintings



09. Corten, 10. Rust, 11. Graphite Grey, 12. Coal Black, 13. Gunmetal, 14. Burnished Steel

Note

Contacts

Via Lago Maggiore, 25 36077 Altavilla Vic.na Tel. 0444 340669 Mail. info@pfstile.it

Website

pfstile.it

Pinterest

pinterest.it/pfstile

Facebook

facebook.com/PFSTILE

Instagram

instagram.com/pfstile_